BSIT Students Readiness: An Assessment of Students' Engagement in Online Learning At Nueva Ecija University of Science And Technology, San Isidro Campus during COVID-19 Pandemic

Ellen Jane G. Reyes¹, Jessie T. Gonzales²

^{1, 2} Faculty Member of College and Communications Technology
^{1, 2} NEUST, San Isidro Campus, Philippines

Abstract- This study aimed to assess the readiness in online learning engagement of Bachelor of Science in Information Technology (BSIT) students during the COVID-19 pandemic. Through a modified questionnaire by Akasland and Law (2010), which has five parts, namely the availability of technology, perception on the use of technology, selfconfidence, acceptance, and home setup, researchers evaluated students' online learning readiness. Research data gathered from 473 BSIT students for the first semester A.Y. 2020-2021 of the Nueva Ecija University of Science and Technology San Isidro Campus revealed that the students, in general, are not ready for online learning; the majority or 463 of the respondents owned smartphones as their primary and available device for online learning activities. It was evident that I.T. students used mobile data packages and experienced having weak to average internet connectivity. These are contributing factors to why students struggle during online classes. Availability of a laptop computer is needed to cope with online learning fully. Albeit the findings showed that students exhibited familiarity with different online learning platforms and confidence to operate learning devices, mastery was still lacking. Moreover, students' learning space at home is not conducive, and they discerned that the traditional faceto-face classroom setting is more effective than online learning. The results provided valuable implications for ways to increase BSIT students' readiness for online learning.

Keywords- Bachelor of Science in Information Technology, COVID-19, online learning engagement, readiness

I. INTRODUCTION

The Covid-19 has brought a lot of challenges and changes we could never imagine. It has deeply affected the global economy. This occurrence, particularly, has shivered the education system, and this situation is likely to continue across the education sector globally. All schools, colleges, and

universities are closed to flatten the infection curve through social distancing. As the latter is preeminent at this stage, large-scale, national efforts to utilize technology supporting remote learning, distance education, and online learning during the COVID-19 pandemic emerged and evolved quickly. However, the literature highlights certain deficiencies such as the weakness of online teaching infrastructure, teachers' inexperience, the information gap, the complex environment at home, and so forth (Murgatrotd, 2020). In connection to this, the Nueva Ecija University of Science and Technology, as a model higher educational institution, considered the situation as an urgent need for the academic institution and took efforts and measures to respond to the new teaching trend and learning process. The administrators tasked the teachers to revise and adapt course syllabi and requirements as they shifted to alternative or remote teaching modalities, both synchronous and asynchronous. Moreover, online learning has become a feasible alternative to normalize education, preventing academic calendar backlog and minimize huge knowledge loss.

The term online distance learning is also used interchangeably with terms like e-learning (Keis et al., 2017), blended learning (Deschacht & Goeman, 2015), online learning (Wallace, 2010), and virtual learning with the main idea stated that learning activities in an informal form, utilize any internet tools and little or no physical, social interaction with the lecturer (Kuo et al., 2014). This methodology is used to deliver course content through video teleconferencing, online forum, and recorded video and audio. As BSIT students engage themselves in online learning as the most recent means of distance learning, it requires a high online learning readiness level. For the past few years, researchers focused on developing a readiness scale for online learning. For example, Smith et. al (2003) conducted a study with college-age students and found two primary factors that predicted student success: self-management of learning and comfort with elearning. However, a review of this study reveals that these

Page | 107 www.ijsart.com

scales and measures of assessing learners' readiness do not comprehensively cover other dimensions critical to online learning and include technical skills and learner control.

Online learning has become highly popular and in demand in educational institutions throughout this transition from the traditional face-to-face classroom setting to remote learning. There will always be a need to examine students' readiness and develop a more comprehensive measure of students' willingness to guide them toward successful and fruitful online learning experiences. It is indeed one of the main factors included in the learning principles, and it affects learning. Keenness is proven to be useful in face-to-face education, also plays a crucial role in online learning. Highlevel knowledge is imperative for students to adjust to the new normal and eventually complete their studies.

In today's age of corporate governance and customercentered approaches, it can be presumptuous and absurd for Higher Educational Institutions to bring about online learning on students without first addressing their needs and concerns. Many students still do not have access to the forms of technology needed for online learning. Undoubtedly, access issues appearmost robust among students from remote or distant areas. It has been evident that internet connectivity in these areas is often unstable. Therefore, for these students, moves to online learning often pose more impediments than opportunities. Success in an e-learning world demands new forms of literacy and the expertise of students.

Months of preparations have been devoted by teachers to adjust to this new normal. However, while the educators are preparing for a massive shift in education, the question now lies in the readiness of the students to engage in such a platform (Mina, et. al 2020).

The COVID-19 pandemic has resulted in Nueva Ecija University of Science & Technology and other HEIs faced the challenge of developing appropriate ways to continue to open doors of knowledge. Subsequently, the shift to online learning as an alternative method amid a world pandemic would be viable if school administrators consider learners' readiness.

II. OBJECTIVES OF THE STUDY

This study aims to assess the level of readiness of BSIT students during the new normal in the education system for A.Y. 2020-2021. Specifically, this study aims to answer the following questions:

- What is the personal profile of the respondents in terms of:
 - 1.1 Gender;
 - 1.2 Civil Status; and
 - 1.3 Family Composition
- What is the technology profile of the respondents in terms of:
 - 2.1 Devices available at home;
 - 2.2 Internet access; and
 - 2.3 Internet connectivity
- 3. What is the level of readiness of the respondents in terms of:
- 3.1 Availability of Technology;
- 3.2 Use of Technology;
- 3.3 Self Confidence;
 - 3.4 Acceptance; and
 - 3.5 Home Setup

III. METHODOLOGY

The research design utilized in this study was descriptive. Descriptive research aims to accurately and systematically describe a population, situation or phenomenon (McCombes, 2019).

The researchers used a modified Akasland and Law (2010) questionnaire which assesses the three phases of readiness namely, readiness, acceptance, and training as shown in Fig. 1.

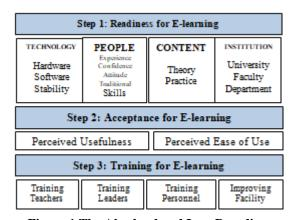


Figure 1 The Akasland and Law Paradigm

The researchers extracted the data of BSIT enrollees with personal information from the MIS department of the university. Before the opening of classes for the first semester A.Y. 2020-2021, the link http://rb.gy/oozye0 was disseminated to CICT Academic Year 2020-2021 Facebook group, group chat, and messenger to gather data. Upon completion of the data gathering procedure, responses were tabulated to facilitate the analysis during the interpretation of

Page | 108 www.ijsart.com

data. The data gathered were tallied, analyzed, and interpreted. Descriptive statistics such as frequency counts, percentages, and ranking were used in this study.

Each response to every item was evaluated based on the following scale and verbal interpretation based on the past studies by Akasland and Law and Soydal, Alır and Ünal.

Scale of values	Likert scale	Scale	Verbal interpretation
5	Strongly agree	4.3 – 5.0	Ready go-ahead
4	Agree	3.5 – 4.2	Ready but needs a few
			improvements
3	Undecided	2.6 - 3.4	Not ready needs some work
			Not ready needs a
2	Disagree	1.9 – 2.5	lot of work
1	Strongly	1.0 - 1.8	Not ready needs a
1	disagree		lot of work

The researchers reached out to the six hundred thirty-seven (637) BSIT students, but only four hundred seventy-seven (477) responded to the survey, making a 74.88% response rate. This rating is enough to represent the BSIT populace.

IV. RESULTS AND DISCUSSIONS

This section provides the presentation of the results of the study. Corresponding analysis and interpretation regarding some presented data were discussed.

Table 1. Personal Profile of the Respondents

Profile Variables		Frequency	
Gender	Male	348	72.95%
	Female	129	27.04%
Civil Status	Single	477	100.00%
	Married	0	00.00%
Family	With my	372	77.98%
Composition	immediate family		
	With my extended	95	19.91%
	family		
	Alone	10	2.09%

Table 1 shows the personal profile of the respondents. It can be seen that the majority or 72.95% of the respondents are male; it indicated that the BSIT course is a "male career program". The civil status of the respondents was all single.

The table also indicated that the majority or 77.98% of the respondents lived with their immediate family. There are researches that focused on students' social environment and have examined the impact of family and peers on academic outcomes. A supportive relationship with parents has been shown to be important for the maintenance of

psychological wellbeing for college students. It plays a vital role in their academic performance. (Dennis, 2005).

According to (Hurtado, Carter, & Spuler, 1996; Solberg, Valdez, & Villarreal, 1994; Solberg & Villarreal, 1997), there is some evidence that social support, including support from parents, is related specifically to adjustment in college. It can be implied that college students who live with their immediate family are more inspired and driven to finish their studies since they get moral and social support.





Fig. 2 shows the detailed devices available at the home of the respondents. It indicated that the majority or four hundred sixty-three (463) of the respondents own smartphone followed by one hundred five (105) respondents who own laptop.

The findings are similar to the study of Callo& Yazon(2020), where students of Laguna State Polytechnic University rely heavily on personally owned smartphones and internet connection via mobile data.

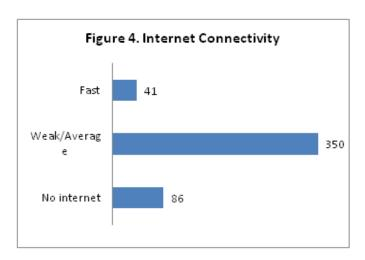
Developments of the mobile phones popularly called smartphones allow users to perform activities such as sending text messages, calling, chatting, opening documents, checking e-mails, browsing internet and downloading files in a very convenient way. Smartphone technology provides immense benefits for users as they access and disseminate information rapidly (Alson & Misagal, 2016).

Page | 109 www.ijsart.com



This figure shows the internet access of the respondents. It indicated that the majority or three hundred thirty-nine (339) of the respondents are using mobile data package (prepaid) at home.

According to Sanchez, 2020 "For accessing the internet, consumers in the Philippines utilize several devices. However, mobile devices especially mobile phones leading device for consumers to access the internet. The importance of this device to the Filipinos is to provide not just communication but also the access to information. In fact, a quarter of the population used their mobile phone in 2018 to access the internet, and it is forecasted to grow and penetrate almost half of the population by 2023".



The data on Fig. 4shows the internet connectivity of the respondents. The majority or 350 of the respondents have weak/average internet connectivity which ranges from 1 to 10 Mbps.

A separate 2017 report of Akamai, internet service and security provider firm, showed that the Philippines had the

slowest average connection speed of just 4.5 Mbps (megabits per second), followed by India with 5.6 Mbps

Table 2. Availability of Technology

Items	Ave	Descriptive	Verbal
		Rating	Interpretation
 My hardware 	3.09	Undecided	Ready but
facilities are enough			needs few
to cope with online			improvements
learning (e.g. laptop,			
desktop, smartphone,			
printer, headset)			
My software	3.4	Undecided	Ready but
facilities are enough			needs few
(e.g. operating			improvements
system, office			
productivity tools,			
Google classroom,			
Google meet)			
The speed of	2.41	Disagree	Not ready
internet access is fast			needs a lot of
(20 Mbps and above)			work
4. I have access to	2.57	Undecided	Ready but
stable internet			needs few
connectivity			improvements
Overall Weighted	2.87	Undecided	Ready but
Mean			needs few
			improvements

The table above shows the level of readiness of the availability of technology at home of respondents.

The respondents' hardware facilities with weighted mean of 3.09, software facilities with weighted mean of 3.4 and stability of internet connectivity with weighted mean of 2.57 are ready but needs few improvements. It means that the respondents enrolled in BSIT program need to have a laptop, desktop, smartphone, printer, and headset to cope up with online learning together with software facilities like operating system, office productivity tools, Google classroom, Google meet.

The lowest mean score of 2.41 indicated that internet access in the Philippines is not ready and needs a lot of work. The Philippines consistently lagged behind in internet connection and speed in several studies on interconnectivity (de Villa, 2020).

The overall weighted mean of 2.87 indicated that the BSIT students are ready but the availability of technology needs few improvements. According to CMO 53 s 2006, BSIT is the study of utilization of computers, and computer software to plan, install, customize, operate, manage, administer and maintain information technology infrastructure. A computer is a vital tool for learning, thus BSIT students should invest in hardware and software facilities to make learning meaningful.

Page | 110 www.ijsart.com

Table 3. Use of Technology

1. I use the internet as the main source	3.72	Descriptive Rating Agree	Interpretation Ready but
	3.72		Dander host
as the main source			Ready but
			needs a few
of information.			improvements
2. I use online	3.92	Agree	Ready but
forums/platforms		_	needs a few
such as email and			improvements
instant messaging			_
(e.g. Gmail, Yahoo			
mail, Fb messenger,			
Skype) as a main			
communication to ol			
with my teachers			
and classmate)			
I use office	3.57	Agree	Ready but
productivity			needs a few
software (e.g. Ms			improvements
Word, Ms			
PowerPoint, Ms			
Excel) to comply			
with the course			
requirements			
4. I use file hosting	3.28	Disagree	Not ready
services (e.g.			needs a lot of
Google Drive,			work
Dropbox) as			
portfolio			
Overall Weighted	3.62	Agree	Ready but
Mean			needs a few
			improvements

Table 3 shows the level of readiness of use of technology of the respondents. The highest mean score of 3.92 indicated that respondents are ready but need a few improvements on the use of email and instant messaging. It indicated that the respondents are confident in using Gmail, Yahoo mail, Fb messenger and Skype since these applications are simple and easy to use.

The internet as the main source of information with mean score of 3.72 and use office productivity software with mean score of 3.57 is ready but needs a few improvements. It means that BSIT students are familiar with different platforms and software but lack mastery.

The lowest mean score 3.28 indicated that respondents are not ready need a lot of work in using file hosting services like Google Drive and Dropbox as a portfolio. It seems that they are not confident in using these services.

The overall weighted mean of 3.62 indicated that BSIT students are ready to use technology but need a few improvements. It is a good indication that as BSIT enrolled, they are confident in using technology.

Table 4. Self Confidence

Items Ave Descriptive Verbal				
Items	Ave	Descriptive		
1. I have attended	3.29	Rating Undecided	Interpretation Ready but	
	3.29	Undecided		
webinars/trainings related to online			needs a few	
			improvements	
learning.	2.50	A	B - 1 - 1 - 4	
2. I have the skills to	3.50	Agree	Ready but	
operate a computer			needs a few	
3. I am able to use	2.56	A	improvements	
	3.56	Agree	Ready but	
office productivity			needs a few	
software (e.g. Ms			improvements	
Word, Ms				
PowerPoint, Ms				
Excel), web				
browsers (e.g.				
Google chrome,				
Internet Explorer)				
and search engines				
(e.g. Google,				
Yahoo, Bing, Yandex)for content				
delivery and				
denvery and demonstration				
4. I can troubleshoot	3.11	Undecided	Ready but	
most problems	3.11	Ondecided	needs a few	
associated with			improvements	
			improvements	
using a computer. 5. I am able to do	3.50	America	Ready but	
mv homework by	3.30	Agree	needs a few	
using electronic				
technology			improvements	
facilities				
6. I believe that	2.67	Undecided	Ready but	
	2.07	Ondecided	needs a few	
online learning is easy to use and I			improvements	
feel that I am ready			improvements	
Overall Weighted	2.27	Undecided	Ready but	
Mean Weighted	3.27	Undecided		
Mean			needs a few	
			improvements	

Table 4 shows the level of readiness of the self-confidence of the respondents. The respondents were ready in terms of skills to operate a computer with mean score of 3.50), use office productivity software, web browsers, and search engines with mean score 3.56, and able to do homework by using electronic technology facilities with mean score of 3.50. It means that BSIT students are confident in basic computer troubleshooting and use of productivity software and search engines that they can use primarily to do their homework.

The perception that online learning is easy to use and feeling of being ready got the lowest weighted mean of 2.67. It means that BSIT students are undecided to engage in online learning. The findings are similar to the study of Adnan& Anwar(2020), where higher education students of Pakistani have reservations about online/digital learning because of lack of access to internet facilities, lack of proper interaction and contact with students and instructors and ineffective technology. The study of Pastor (2020), showed also a negative result that the students of the College of Business and Public Administration of Pangasinan State University,

Page | 111 www.ijsart.com

Lingayen Campus are not yet ready for synchronous instructional delivery. The majority of the text responses from the students are regarding internet connectivity where it is a network infrastructure problem in the Philippines.

It therefore seems important that there is some assessment of the preparedness of a learner before taking online courses (Alem et. al 2016)

Table 5. Acceptance

Ave	Descriptive	Verbal
		Interpretation
3.13	Undecided	Ready but
		needs a few
		improvements
2.86	Undecided	Ready but
		needs a few
		improvements
2.28	Disagree	Notready
		needs a lot of
		work
3.05	Undecided	Ready but
		needs a few
		improvements
2.83	Undecided	Ready but
		needs a few
		improvements
	3.13 2.86 2.28	Rating 3.13 Undecided 2.86 Undecided 2.28 Disagree 3.05 Undecided

Table 5 shows the level of acceptance of online learning of the respondents. The highest mean score of 3.13 indicated that BSIT students are keen to start online learning based on their acceptance. Online learning generally has a lot of opportunities available but this time of crisis will allow online learning to boom as most academic institutions have switched to this model. Online Learning, Remote Working, and e-collaborations exploded during the outbreak of Corona Virus crisis (Favale et al., 2020).

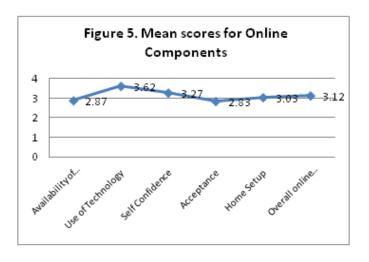
The only low mean score of 2.28 indicated that the respondents believe that online learning is more effective than the traditional classroom-based approach. According to Mutiara (2020) "in e-learning process, students work independently and some students might find it difficult to understand their contents, due to the lack face-to-face contact with lecturers and other students". In this time of pandemic, online class is one of the solutions to deliver education but teachers are seriously irreplaceable.

Table 7. Home Setup

Items	Ave	Descriptive	Verbal
		Rating	Interpretation
1. My	3.39	Undecided	Ready but
parents/guardians are			needs a few
willing to support my			improvements
online learning			
expenses			
My learning space	2.67	Undecided	Ready but
at home is conducive			needs a few
(noise-free, no			improvements
destructions,			
comfortable)			
Overall Weighted	3.03	Undecided	Ready but
Mean			needs a few
			improvements

Table 7 shows the readiness of the home setup of the respondents. The majority of the respondents are living with their immediate family; their parents/guardians are willing to support online learning expenses with a mean score of 3.39. Tello (2014) points out that money is an important factor that hinders many students not to take distance courses. He emphasizes that to encourage students to engage in online learning, it is necessary that their financial situation be improved. Therefore, financial support is a significant factor of success to completion or not an online course (Morris & Finnegan, 2005).

The conduciveness of learning space at home with a mean score of 2.67 indicated that the respondents' home is not suitable for learning. Hayashi(2020) affirmed that the interaction between faculty and students was challenging. Higher education institutions do more than provide knowledge and technology in classrooms; they also serve as a space "to develop social interactions, teamwork, personality management and development, know about others, taking part in extracurricular activities". It is undeniable that the classroom is still the best space for learning.



Page | 112 www.ijsart.com

E-learning is one of the hot topics, especially for universities' agendas. For an effective implementation of an elearning programme some serious planning and analysis need to be done. Assessing teachers' and students' readiness for elearning is one of the main factors during the planning and implementation of e-learning projects (Unal, et. al 2014).

IV. CONCLUSIONS

The respondents' overall learning readiness was measured by calculating the weighted mean of the five components of the modified Akasland and Law (2010) questionnaire. These were availability of technology, use of technology, self-confidence, acceptance, and home setup.

The respondents' general online learning readiness is 3.12 (Fig. 5), meaning they are not ready for online classes. The result induces validity or certainty with that of De Vera, CHED Spokesperson's statement that HEIs are not ready and only 20 percent of SUCs have learning management systems that allow a shift to flexible learning, including online learning. In connection to this, the respondents' discernment in terms of acceptance on the abrupt move from face-to-face to online class delineated the lowest weighted mean of 2.83 percent. It merely means that they still prefer the traditional type of studying, which requires being present in a physical classroom. This setup for them is more conducive to thoroughly learn than the space they have at home where distractions are present.

Since the respondents have initial idea and knowledge concerning their course that is mainly about the utilization of computers and computer software, it became evident in the study that the respondents are ready in terms of using technology, which garnered the highest weighted mean of 3.27 percent, followed by self-confidence with a weighted mean of 3.27.

It can be concluded that BSIT students are on the right track and are ready to face the field of IT-related work. The data can help the respondents in their future endeavors since they display familiarity and the ability to operate computers that are highly needed and required in most jobs.

Table 8 Proposed Measures to be Ready in Online Classes

Problem	Reasons	Strategy	Responsible Person/s or Agency
Weak internet connectivity	A disproportionate number of people still relying on 3G	Strengthen the 4G signal	Department of Information and Communications Technology
	Delayed guidelines on the conduct of online classes	Strategic planning with student leaders	Training department, Members of the Administration, Parents, Faculty and Staff
Weak relationships between teachers and students	Teachers still lack awareness on the importance of developing meaningful relationships with and among students.	Consider incorporating tools and techniques that help teachers and students connect	Instructors/Professors and students
Parent-Teacher Communication	Families will want a way to connect with their child's teacher. Parents most of the time are not consulted and informed about students' performance especially during this transition from face-to-face to online learning		Instructors/Professors and Parents

REFERENCES

- [1] Adnan, Muhammad & Anwar, Kainat (2020) Online learning amid the COVID-19 pandemic: Students' perspectives. Journal of Pedagogical Sociology and Psychology Volume 2, Issue 1,2020 http://www.doi.org/10.33902/JPSP. 2020261309
- [2] Alson, Jollie N. & Misagal, Liezel V. (2016) SMART PHONES USAGE AMONG COLLEGE STUDENTS University of Perpetual Help System Calamba City, Laguna, Philippines. International Journal of Research in Engineering & Technology (IMPACT: IJRET) ISSN (E): 2321-8843; ISSN (P): 2347-4599 Vol. 4, Issue 3, Mar. 2016, 63-70 © Impact Journals
- [3] Akaslan, D., Law, E.L.-C.: Measuring Teachers' Readiness for E-learning in Higher Education Institutions Associated with the Subject of Electricity in Turkey. In: Proceedings of 2011 IEEE Global Engineering Education Conference (EDUCON)- Learning Environments and Ecosystems in Engineering Education, Amman, Jordan, pp. 481–490 (2010)
- [4] Ayu, Mutiara (2020) ONLINE LEARNING: LEADING E-LEARNING AT HIGHER EDUCATION. 47 The Journal of English Literacy Education, Vol. 7, No. 1, May 2020, pp.47-54. P-ISSN 2355-7486, E-ISSN 2621-4512
- [5] Callo, Eden C. & Yazon, Alberto D. (2020). Exploring the Factors Influencing the Readiness of Faculty and Students on Online Teaching and Learning as an Alternative Delivery Mode for the New Normal. Universal Journal of Educational Research 8(8): 3509-3518, 2020. DOI: 10.13189/ujer.2020.080826
- [6] CMO 53, s 2006
- [7] Cruz, Matthew Reysio (2020) Only 20% of state universities, colleges ready for online classes retrieved from https://newsinfo.inquirer.net/1269639/only-20-of-state-universities-colleges-ready-for-online-classes#ixzz6en3iaW44

Page | 113 www.ijsart.com

- [8] de Villa, Kathleen (2020) In the Know: Internet in PH. retrieved from https://newsinfo.inquirer.net/1313037/inthe-know-internet-in-ph04:30 AM July 28, 2020
- [9] Dennis, Jessica. M., Phinney, Jean. S., & Chuateco, Lizette. I. (2005). The role of motivation, parental support, and peer support in the academic success of ethnic minority first-generation college students. *Journal* of college student development, 46(3), 223-236.
- [10] Deschacht, N., & Goeman, K. (2015). The Effect Of Blended Learning On Course Persistence And Performance Of Adult Learners: A Difference-In-Differences Analysis. Computers & Education, 87, 1–18.
 (8) (PDF) Online Distance Learning Readiness During Covid-19 Outbreak Among Undergraduate Students. Available from: https://www.researchgate.net/publication/341820259_Online_Distance_Learning_Readiness_During_Covid-19_Outbreak_Among_Undergraduate_Students [accessed Feb 05 2021].
- [11] Farid Alem, Michel Plaisent, Cataldo Zuccaro2, Prosper Bernard (2016) Measuring e-Learning Readiness Concept: Scale Development and Validation Using Structural Equation Modeling. International Journal of e-Education, e-Business, e-Management and e-Learning. doi: 10.17706/ijeeee.2016.6.4.193-207
- [12] Favale, T., Soro, F., Trevisan, M., Drago, I., & Mellia, M. (2020). Campus traffic and eLearning during COVID-19 pandemic. Computer Networks, 176, 107290.
- [13] Keis, O., Grab, C., Schneider, A., & Öchsner, W. (2017).Online Or Face-To-Face Instruction? A Qualitative Study On The Electrocardiogram Course At The University Of Ulm To Examine Why Students Choose A Particular Format. Medical Education Online, 17, 1-8.Kenny, Z. Z., (8) (PDF) Online Distance LearningReadiness During Covid-19 Outbreak Among Undergraduate Students. Available from: https://www.researchgate.net/publication/341820259_Onl ine_Distance_Learning_Readiness_During_Covid-19 Outbreak Among Undergraduate Students [accessed Feb 05 2021].
- [14] Hurtado, S., Carter, D. F., & Spuler, A. (1996). Latino student transition to college: Assessing difficulties and factors in successful college adjustment. Research in Higher Education, 37, 135-157.
- [15] Kuo, Y., Walker, A. E., Schroder, K. E. E., & Belland, B. R. (2014). Internet And Higher Education Interaction, Internet Self-Ef Fi Cacy, And Self-Regulated Learning As Predictors Of Student Satisfaction In Online Education Courses. The Internet And Higher Education, 20(1), 35–50.

- (8) (PDF) Online Distance Learning Readiness During Covid-19 Outbreak Among Undergraduate Students. Available from: https://www.researchgate.net/publication/341820259_Online_Distance_Learning_Readiness_During_Covid-19_Outbreak_Among_Undergraduate_Students [accessed Feb 05 2021].
- [16] McCombes, Shona (2019) retrieved from https://www.scribbr.com/author/shona/page/3/
- [17] Mina, Jennilyn & Subia, Gener & Barlis, Pascuala & Tuliao, Romel & Pastorfide, Dave. (2020). Inclinations of Engineering and Marketing Management Students to Engage in Online Learning Technology Amidst the COVID-19 Pandemic. Technology Reports of Kansai University. 62. 5035-5041.
- [18] Morris, L., Wu, S., & Finnegan, C. (2005). Predicting retention in online general education courses. The American Journal of Distance Education, 19(1), 23–36.
- [19] Murgatrotd, S. (2020). COVID-19 and Online Learning.
- [20] Pastor, Cherish Kay L.(2020). Sentiment Analysis on Synchronous Online Delivery of Instruction due to Extreme Community Quarantine in the Philippines caused by COVID-19 Pandemic. Asian Journalof Multidisciplinary Studies. Vol. 3, No. 1, (2020). ISSN 2651-6691 (Print).ISSN 2651-6705 (Online)
- [21] Ryotaro Hayashi, Marito Garcia, Angelica Maddawin, K. P. Hewagamage (2020) Online Learning in Sri Lanka's Higher Education Institutions during the COVID-19 Pandemic. ISBN 978-92-9262-367-8 (print) ISBN 978-92-9262-368-5 (electronic) ISSN 2071-7202 (print) ISSN 2218-2675 (electronic) Publication Stock No. BRF200260-2 DOI:
- [22] Sanchez, Martha Jean (2020) Philippines: number of internet users 2015-2020 retrieved from https://www.statista.com/statistics/221179/internet-usersphilippines/
- [23] Solberg, V. S., Valdez, J., & Villareal, P. (1994). Social support, stress, and Hispanic college adjustment: Test of a diathesisstress model. Hispanic Journal of Behavioral Sciences, 16, 230-239.
- [24] Smith, P. J., Murphy, K. L., & Mahoney, S. E. (2003). Towards identifying factors underlying readiness for online learning: An exploratory study. Distance education, 24(1), 57-67.
- [25] Soydal, İ., Alır, G., Ünal, Y.: Are Turkish Universities Ready for E-learning: A Case of Hacettepe University Faculty of Letters. Information Services & Use 31, 281– 291 (2011)
- [26] Tello, S. (2004). Instructional interaction: Key to student persistence? Distance Education Report, 8(12), 11-3.
- [27] Ünal, Yurdagül, Alır, Gülten and Soydal, İrem (2014) Students Readiness for E-Learning: An Assessment on

Page | 114 www.ijsart.com

- Hacettepe University Department of Information Management. J.N. Gathegi et al. (Eds.): IMCW 2013, CCIS 423, pp. 137–147, 2014. © Springer-Verlag Berlin Heidelberg 2014
- [28] Wallace, R. M. (2010). Online Learning In Higher Education: A Review Of Research On Interactions Among Teachers And Students Online Learning In Higher Education: A. Education, Communication & Information, 3(2), 37–41.

 (8) (PDF) Online Distance Learning Readiness During Covid-19 Outbreak Among Undergraduate Students. Available from: https://www.researchgate.net/publication/341820259_Online_Distance_Learning_Readiness_During_Covid-19_Outbreak_Among_Undergraduate_Students [accessed Feb 05 2021].

Page | 115 www.ijsart.com